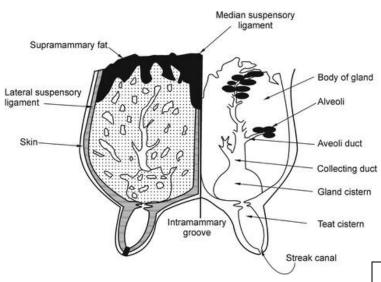
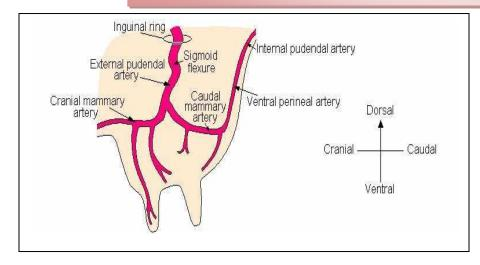
Udder Anatomy

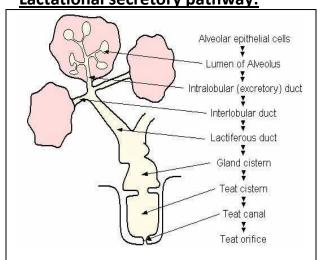
Each teat/quarter act as a single unit, ie if an infection occurs in one teat/quarter, the other 3 quarters may not be affected

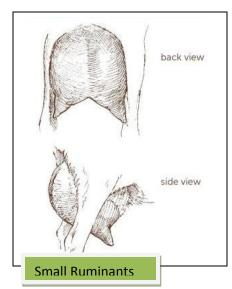
Udder anatomy:

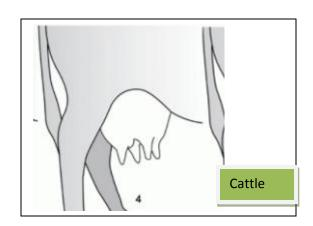




Lactational secretory pathway:







The bovine udder has 4 compartments while the small ruminants' udders have 2 compartments